

Mitigation Working Group Webinar GHG Inventory and Modeling for GGRA

MWG Meeting

April 2, 2020

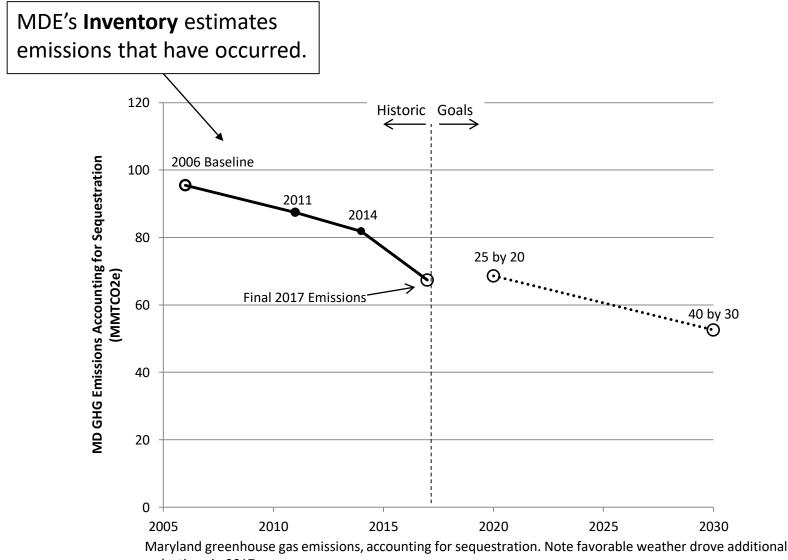


1. Updating GHG Inventory Methodology

2. Updating GGRA Modeling: New Reference Case Results

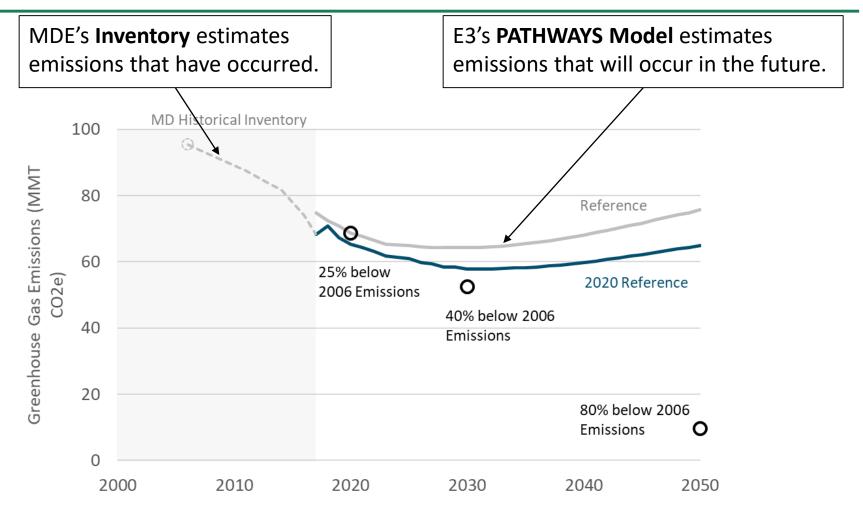
3. Updating GGRA Modeling: Policy Scenario Discussion





reductions in 2017.





Maryland greenhouse gas emissions, accounting for sequestration. The Reference Case estimates emissions under no new programs (not the plan).



- MDE has been performing GHG inventories for a long time, so some parts of our methodology are old.
- Updating methodology requires revising all prior inventories, including 2006.
 - Changing the 2006 baseline changes the required emission reductions under the GGRA (our goals!)
 - MDE has avoided changing the methodology for this reason.
- 2020 is a goal year, so now is the time to update.
- These changes must be transparent; MWG participation is essential.



- 1. Easy: newer global warming potentials (GWPs)
 - Latest are from IPCC Fifth Assessment Report (AR5).
- 2. Difficult: Better forest data (LIDAR, satellites, etc)
 - Current inventory relies on EPA tool and suspended data.
 - DNR (Elliott Campbell) to coordinate w/ state agencies, UMD, NASA.
- 3. Very Difficult: Fugitive methane emissions
 - Current inventory relies on landfill models and downscaled national averages from EPA tools.
 - MDE to coordinate w/ UMD (Dickerson *et al*) on other measurements.



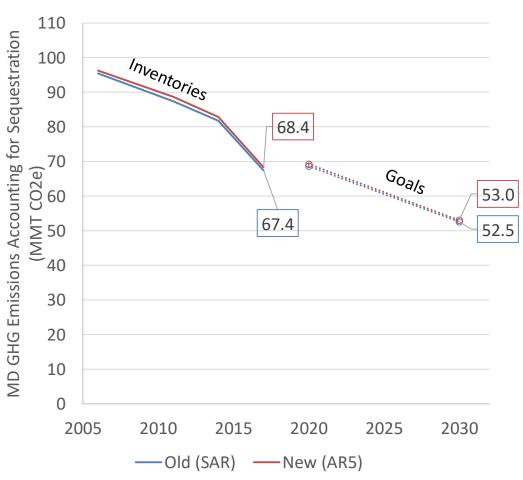
Updated Global Warming Potentials

GWPs convert all GHGs to CO2-equivalent (e.g. "Methane is 28 times more potent than CO2")

MDE uses GWPs from IPCC Second Assessment Report (SAR)

Latest are IPCC Fifth Assessment Report (AR5)

Updated values marginally increase MD GHGs.



MDE Inventories: SAR vs AR5



- MDE, DNR, etc will update MWG as inventory work continues this year.
- MWG members are welcome to volunteer to join more detailed conversations on forests and methane.
 - Email Chris Hoagland: <u>chris.hoagland@maryland.gov</u>
- Updated methodology will be applied when we perform 2020 inventory next year.

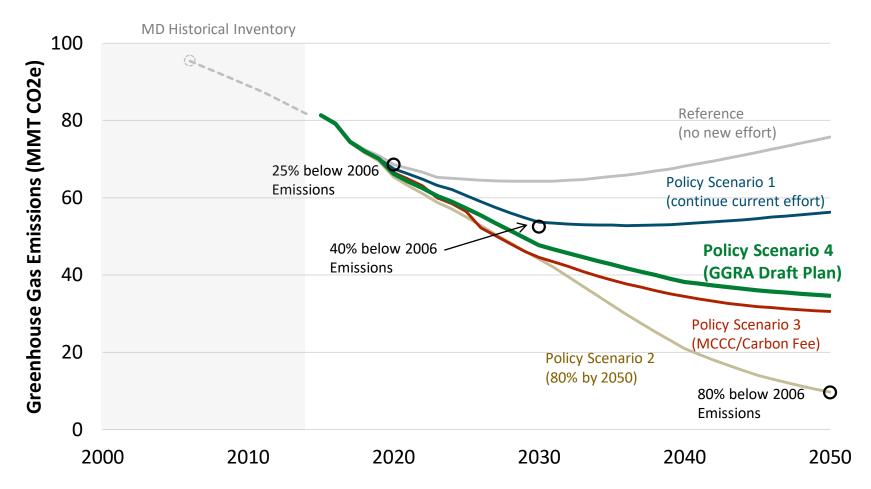


- Reminder: we start policy impact analysis with a "Reference Case"
 - What happens under no new effort?
- Impact estimates from new programs come from comparisons to the Reference Case
- Updates discussed at February MWG meeting
- E3 presenting updated results today.





• For the Draft Plan, we analyzed 4 policy scenarios:





- What is best use of MDE resources to incorporate MWG & MCCC input?
 - MDE can do another "MWG Run" like last time, but it can't be as complex as carbon fee.

- What are most important assumptions to evaluate in sensitivity analysis?
 - Last time: CAFE rollback, Calvert Cliffs retirement, and consumer adoption of EVs and efficient appliances.





- GWPs evaluate impact relative to CO2 over both 20 years and 100 years.
- MDE uses 100-year value in inventory and GGRA Plan, consistent with national and international standards
 - ie the Greenhouse Gas Protocol and UNFCCC rules for implementing the Paris Agreement
- Good reason to use the 20-year value in other areas
 - eg MDE's estimates in natural gas system rulemaking and fracking analysis



- What if:
 - The Federal government rolls back vehicle standards?
 - Consumer adoption of EVs is half of what we modeled?
 - Consumer adoption of efficient appliances is half of what we modeled?
 - All of those things happen at once?

